

MODEL NUMBER:

TRIM KIT:

☐ T555.740 Two-Handle Thermostat Trim Kit

With separate volume control. LESS Valve.

ROUGH VALVES: TEMPERATURE & ON/OFF VOLUME CONTROL ONLY

☐ R520 Rough Valve Body only

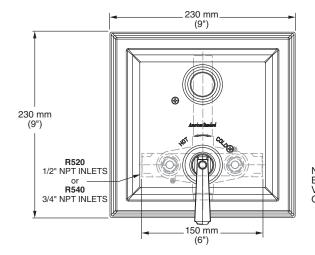
1/2" NPT inlets/outlets. With separate volume control. LESS Trim.

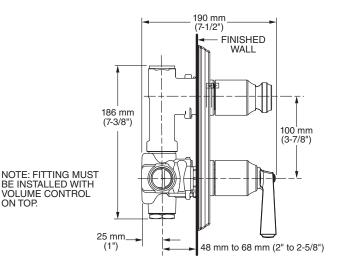
☐ R540 Rough Valve Body only

3/4" NPT inlets/outlets. With separate volume control. LESS Trim.

TEMPERATURE & ON/OFF VOLUME CONTROL & BUILT-IN DIVERTER

- □ R522 Two-Handle Thermostatic Rough Valve w/ Built-in 2-Way Diverter (Discrete) 1/2" NPT inlets/outlets. 2 Discrete Functions. LESS Trim.
- ☐ R522S Two-Handle Thermostatic Rough Valve w/ Built-in 2-Way Diverter (Shared)
 1/2" NPT inlets/outlets. 2 Discrete/1 Shared Functions. LESS Trim.
- ☐ R523 Two-Handle Thermostatic Rough Valve w/ Built-in 3-Way Diverter (Discrete)
 1/2" NPT inlets/outlets. 3 Discrete Functions. LESS Trim.
- □ R523S Two-Handle Thermostatic Rough Valve w/ Built-in 3-Way Diverter (Shared) 1/2" NPT inlets/outlets. 3 Discrete/2 Shared Functions. LESS Trim.





GENERAL DESCRIPTION:

Cast brass valve body. The single unit contains two handles, the bottom lever handle sets the desired temperature and the top handle functions as an on/off, volume control. The temperature is maintained by a wax element moving a shuttle valve between hot and cold. The volume is controlled by twin ceramic disc valve cartridges. Ceratherm includes Hot Limit Safety Stop. Maximum temperature limit is 112°F. Escutcheon plate is stamped brass. Available with 1/2" or 3/4" NPT inlets and outlets. The valve has a high flow rate, ideal for mutiple outlet installations.

PRODUCT FEATURES:

Brass Casting: Highest quality faucet material for durability & long life.

Wax Thermostatic Unit: Permits shuttle valve to move between the hot and cold seat to maintain the pre-selected constant water temperature.

Back to Back Capable: Hot and cold can be reversed.

Spring-Loaded Check Valves: When the hot and cold water enters the fitting, both supplies pass through the spring-loaded check valves to prevent cross flow of hot and cold water.

Integrated Stop Valves: Ensure easy cleaning and servicing.

Adjustable Hot Limit Safety Stop: Limits the amount of hot water allowed to mix with cold. Reduces the risk of accidental scalding. Maximum water temperature limit may be reduced to 104 or 109 degrees Fahrenheit.

SUGGESTED SPECIFICATION

Two-handle Thermostat shall feature a cast brass valve body. Thermostat shall be a wax element shuttle valve. Shall also feature ceramic disc valving, 1/2" NPT or 3/4" NPT inlets and outlets. Fitting shall be American Standard Model # T555.740._ (Trim Kit) and R52_ or R540 (Rough Valve).

© 2016 AS America, Inc. Revised 2/16

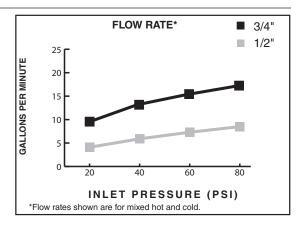


TOWN SQUARE® TWO-HANDLE THERMOSTAT

CODES AND STANDARDS

These products meet or exceed the following codes and standards:

ASSE 1016 ASME A112.18.1 CSA B125.1



		** TRIM & ROUGH MUST BE ORDERED SEPARATELY.	Fin	ish Optio	ns
KITS **	Product		Polished Chrome	Oil Rubbed Bronze	PVD Satin Nickel
≥	Number	Description	002	224	295
TR	T555.740*	Two-Handle Thermostat Trim Kit with separate volume control.			

	Product Number	Description
ROUGH VALVE BODIES	R520*	Two-Handle Thermostatic Rough Valve – 1/2" NPT Inlets/Outlets. With separate volume control only. 1 Function. LESS Trim
	R540*	Two-Handle Thermostatic Rough Valve – 3/4" NPT Inlets/Outlets. With separate volume control only. 1 Function. LESS Trim
	R522	Two-Handle Thermostatic Rough Valve with Built-in 2-Way Diverter. 1/2" NPT Inlets/Outlets. 2 Discrete Functions. LESS Trim.
	R522S	Two-Handle Thermostatic Rough Valve with Built-in 2-Way Diverter. 1/2" NPT Inlets/Outlets. 2 Discrete/1 Shared Functions. LESS Trim.
	R523	Two-Handle Thermostatic Rough Valve with Built-in 3-Way Diverter. 1/2" NPT Inlets/Outlets. 3 Discrete Functions. LESS Trim.
	R523S	Two-Handle Thermostatic Rough Valve with Built-in 3-Way Diverter. 1/2" NPT Inlets/Outlets. 3 Discrete/2 Shared Functions. LESS Trim.

*NOTE: When used as a Bath/Shower a separate diverter valve is required (such as R420 or R430). Requires twin ell (must be ordered separately) for use with diverter spouts.

© 2016 AS America, Inc.